

PRODUCT CATALOG

MADEPLAST

MADE TO LAST

WPC MADEPLAST

NANOTECHNOLOGY TO CREATE A UNIQUE PRODUCT

By combining wood with a high-density polymer, MADEPLAST developed a unique product, the **WPC MADEPLAST**.

Its technology is 100% Brazilian, and it has been patented in the USA and in BRAZIL and approved by the main evaluation quality centers.

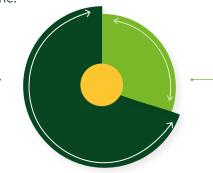
It has a woody texture and similar characteristics to natural wood.

It meets all technical demands when it comes to quality, durability and sustainability.

70%

Recycled wood with additives that stop its material from being deteriorated by pest or the action of time. 30%

High-density polymer that brings humidity resistance and avoids deformation.





Thermic comfort

It gives greater thermic comfort than common plastic woods.



UV protection

It does not fade and it dismisses varnishing, even for external areas.



Natural wooden look

Its texture and grains are similar to natural wood.



High durability

Our products have durability beyond expectation.



Anti-pest

It does not suffer with the attacks of fungi or pests, such as termites.



Can be customized

It can be cut, screwed and painted with woodworking tools and wood paints



Stability

Since it has a high-density polymer, WPC Madeplast does not deform, and offers much more resistance and stability.



COLORS AND TEXTURES

To ensure more beauty and refinement to your architectural project, our lining line has exclusive textures, as well as several colors approved and tested by Architecture, Design, and Landscaping professionals.







ABAÉ LIGHT

Measurements:

17,5x2x280 cm





MANDI

Measurements:

10x2x280 cm



Textures:



Wavy



Plotted

Colors:



Cumaru Jatobá






Sucupira

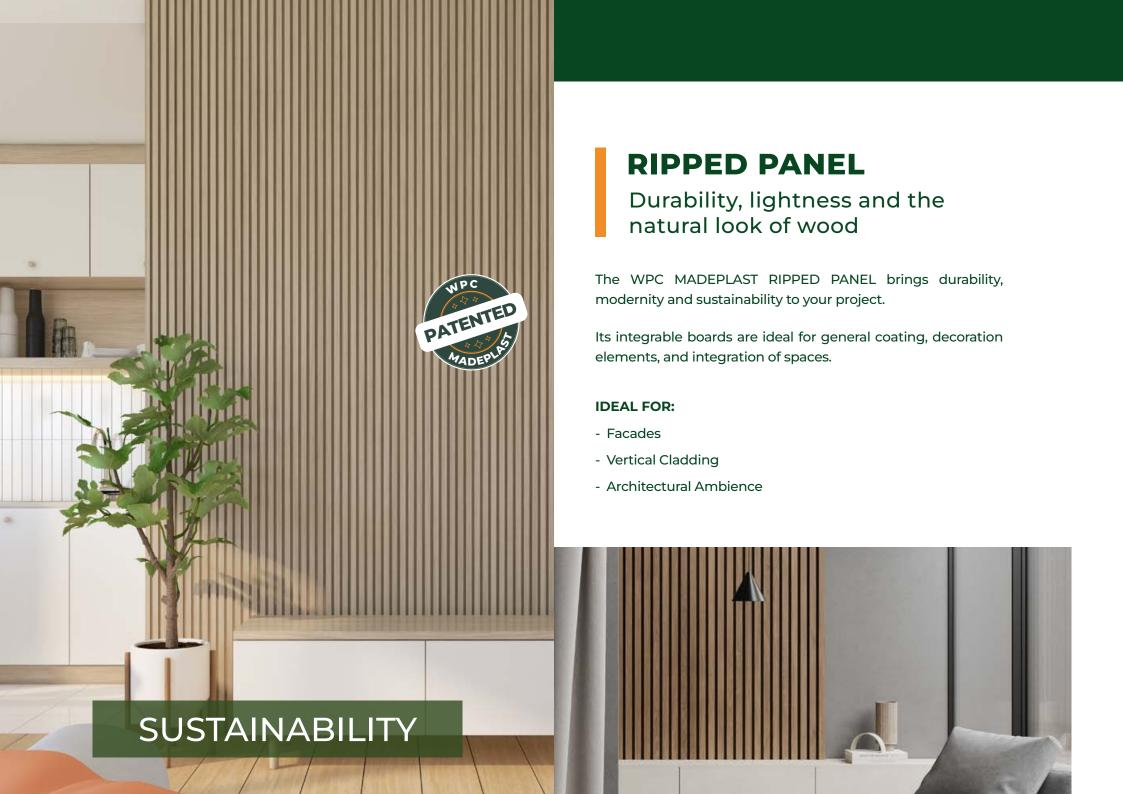




Ebony







RIPPED PANEL



Measurements: 16x3x300 cm 16x3x350 cm 16x3x400 cm



INTEGRABLE BOARDS

Texture:



Wavy

Colors:



Cumaru



Jatobá



Sucupira





Ebony

Gray





BRISE

The WPC MADEPLAST BRISE is ideal for integrating spaces and controlling solar incidence, providing greater thermal comfort and protection.

Due to its versatility, this coating also ensures sophistication to internal and external spaces.

IDEAL FOR:

- Panels
- Facades
- Vertical Cladding
- Architectural Ambience
- Decorative applications in rooms, offices or stores





BRISE





Item

Brise 5x3 Brise 6x4 Brise 7x5 Brise 10x5 Brise 10x10 Brise 18x6 Brise 25x5

Measurements

5x3x300 cm 5x3x350 cm 5x3x400 cm 6x4x300 cm | 6x4x350 cm 6x4x400 cm 7x5x300 cm | 7x5x350 cm 7x5x400 cm 10x5x300 cm | 10x5x350 cm | 10x5x400 cm 10x10x300 cm | 10x10x350 cm | 10x10x400 cm 18x6x300 cm | 18x6x350 cm | 18x6x400 cm 25x5x300 cm | 25x5x350 cm | 25x5x400 cm

Profile:



HIGH VERSATILITY

Texture:



Wavy





Cumaru



Jatobá



Sucupira



Ebony



Gray







AITÁ

Application: commercial areas.

Profile:

Measurements:

14x2x280 cm



APUÍ

Application: commercial areas.

Measurements: Profile:

14x2x280 cm



MANDI

Application: residential areas.

Measurements:

10x2x280 cm





ABAÉ

Application: commercial and residential areas.

Measurements:

Profile:

Fit:

17,5x2x280 cm

Texture:



Wavy

Colors:



Cumaru



Jatobá



Sucupira



oira Ebony



Gray



PERGOLA

The WPC MADEPLAST PERGOLA revitalizes outdoor areas with elegance, coziness, and well-being.

It can be used as a decorative element in outdoor areas, enhancing and protecting the space.

IDEAL FOR:

- Decks
- Lounges
- Living Spaces

- Gourmet Spaces
- Room Entrances
- Decorative Garden Applications





Pillar: 15x15x300 cm 15x15x400 cm



Podium: 10x10x300 cm 10x10x350 cm 10x10x400 cm



Hollow beam: 18x6x300 cm 18x6x350 cm 18x6x400 cm 18x6x500 cm



Reinforced Beam: 18x6x300 cm



Baseboard: 6x1x280 cm



Metal corner



Pillar cover



Podium cover

Texture:



Brushed





Cumaru Jato



Jatobá



Sucupira




Ebony



Gray





STRUCTURAL ELEMENTS











Bar: 5x3x280 cm

Stake: 6x4x280 cm

Color:

Podium: 10x10x300 cm

Pillar: 15x15x300 cm

Beam: 18x6x300 cm

Texture:





Smooth

Standard

FINISHING





Clamp: 3,3x1,9 cm



Baseboard: 1x6x280 cm



Structural steel: 3x4x280 cm



Corner 90: 5x13,5x280 cm

Profile:



Textures:







Colors:









Wavy

Brushed

Cumaru

Jatobá

Sucupira

Ebony

Gray

UNIQUE PRODUCT

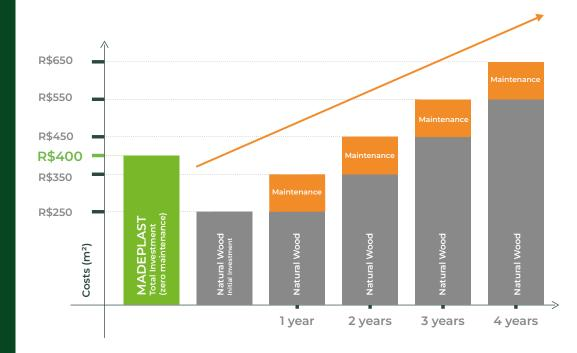
There is no product in the world with the characteristics and advantages of WPC Madeplast.

Get to know the differences between WPC, natural wood, and common plastic wood:

CHARACTERISTICS	NATURAL WOOD	COMMON PLASTIC WOOD	WPC MADEPLAST
Wood-like texture and grains	~	×	~
Easy to handle	~	×	~
Accepts any wood paint	~	×	~
Offers thermic comfort	~	×	~
Resistant to rotting (no splitting, no swelling)	×	~	~
Anti-pest, resistant to fungi	×	~	~
Contributes to nature preservation	×	~	~
Durability greater than 50 years	×	~	~
High resistance to deformation, it does not shrink nor expands with temperature change	×	×	~
High resistance to fading	×	×	~
Cleaning is easy and simple	×	×	~

REAL BENEFIT

MADEPLAST does not require maintenance.



MADEPLAST x NATURAL WOOD









100% WOOD COMPOSITE

APPLICATIONS

We have developed a unique, ultra-resistant and fully eco-sustainable WPC wood that offers an excellent choice of coating for decks, floors, facades and pergolas, with endless application possibilities.











- madeplast.com.br
- +55 41 98824-2918
- +55 41 3045-4050
- contato@madeplast.com.br
- CS Customer Service
 0800 400 3200
 sac@grupoalv.com.br



Get connected with us:









MADEPLAST

MADE TO LAST